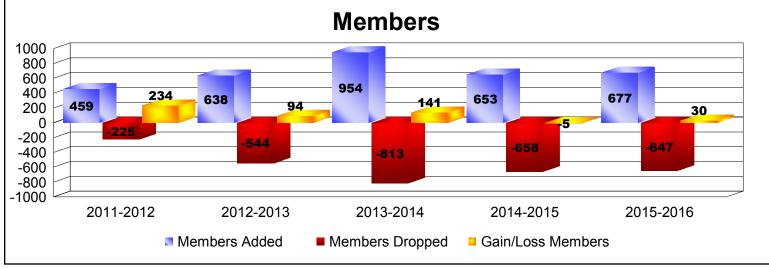
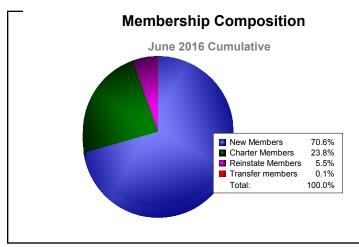
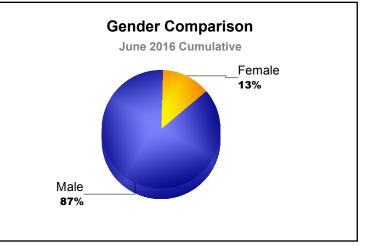
District 318 A

Year	New Clubs	Dropped Clubs	Gain/ Loss Clubs	New Members	Charter Members	Reinstate Members	Transfer Members	Total Member Added	Total Members Dropped	Gain/ Loss Members
2011-2012	8	0	8	251	194	13	1	459	-225	234
2012-2013	6	-2	4	293	215	125	5	638	-544	94
2013-2014	6	-5	1	483	306	144	21	954	-813	141
2014-2015	11	-1	10	291	330	26	6	653	-658	-5
2015-2016	5	-7	-2	478	161	37	1	677	-647	30
Average	7	-3	4	359	241	69	7	676	-577	99
$\begin{array}{c} 12\\ 8\\ 4\\ 0\\ -4\\ -4\\ -8 \end{array}$										
2011-2012			2012-2013		2013-20		2014-2015 Gain/Loss Clubs		2015-2016	







MBR0065